
Proximity Sensors Capacitive Thermoplastic Polyester Housing Types CA18CAN/CAF.....





- 4[™] Generation TRIPLESHIELD™
- Adjustable sensing distance: 2 10 mm Flush or 3-15 mm Non-flush
- · Protection: short-circuit, transients and reverse polarity
- Dust and humidity compensation
- Dust or Temperature alarm output
- Rated operational voltage: 10-40 VDC
- Output: DC 200 mA, NPN or PNP
- Standard Output: NO and NC
- LED indications for Power-supply, Target and Stability
- IP67, IP68, IP69K, Nema 1, 2, 4, 4X, 5, 6, 6P, 12
- Cable and M12 connector versions available



Product Description

The CA18CA.. capacitive proximity switches feature an improved 4[™] Generation TRIPLESHIELD™ technology. Furthermore, these sensors feature increased immunity to electromagnetic interference (EMI), especially to frequency drives. Not only does 4TH Generation $TRIPLESHIELD^{\mathsf{TM}}$ feature an increased EMI, but it also increases the immunity to humidity and dust. The implementation of stability indication eases the setup procedure as both Stable ON and Stable OFF positions are

indicated by the green and yellow LEDs.

The sensing distance is increased by 25 % allowing room for additional stable detection.

The Dust Alarm function gives an early warning that the sensing surroundings have to be cleaned.

The Temperature alarm function raises an alarm if the sensing surface goes beyond 60 degree Celcius.

The sensor housing is featuring IP69K as well as approval by ECOLAB for cleaning-and disinfection agents.

Ordering Key

CA18CAN12NAM1

3 11 3 3 1 1 1 1 1 1 1	
Capacitive proximity switch — Housing diameter (mm) — Housing material — Housing length — Housing length	
Detection principle ————	
Rated operating dist. (mm)	
Output type —	
Output configuration —	
Connection type ————————————————————————————————————	╛

Type Selection

Housing diameter	Sensor type	Output type	Output function	Connection	Rated operating distance (S _n)	Ordering no. Standard	Ordering no. Dust alarm	Ordering no. Temperature alarm
M 18	Flush	NPN	NO+NC	Cable	0 - 8 mm	CA18CAF08NA		
M 18	Flush	NPN	NO+NC	M12 Plug	0 - 8 mm	CA18CAF08NAM1		
M 18	Flush	PNP	NO+NC	Cable	0 - 8 mm	CA18CAF08PA		
M 18	Flush	PNP	NO+NC	M12 Plug	0 - 8 mm	CA18CAF08PAM1		
M 18	Flush	PNP	NO	Cable	0 - 8 mm		CA18CAF08P0DU	CA18CAF08P0TA
M 18	Flush	PNP	NC	Cable	0 - 8 mm		CA18CAF08PCDU	CA18CAF08PCTA
M 18	Non-Flush	NPN	NO+NC	Cable	0 - 12 mm	CA18CAN12NA		
M 18	Non-Flush	NPN	NO+NC	M12 Plug	0 - 12 mm	CA18CAN12NAM1		
M 18	Non-Flush	PNP	NO+NC	Cable	0 - 12 mm	CA18CAN12PA		
M 18	Non-Flush	PNP	NO+NC	M12 Plug	0 - 12 mm	CA18CAN12PAM1		
M 18	Non-Flush	PNP	NO	Cable	0 - 12 mm		CA18CAN12PODU	CA18CAN12POTA
M 18	Non-Flush	PNP	NC	Cable	0 - 12 mm		CA18CAN12PCDU	CA18CAN12PCTA

Specifications EN 60947-5-2

Rated operating distance (S_n)

Non-flush mounted sensor

Flush mounted sensor

0 - 12 mm (factory setting 12 mm), (ref. target 36x36 mm ST37, 1 mm thick, grounded) 0 - 8 mm (factory setting 8 mm - non-flush mounted) (ref. target 24x24 mm ST37, 1 mm thick, grounded) Sensitivity control

Electrical adjustment Mechanical adjustment Adjustable distance

Adjustable distance Flush types Non-flush types

Effective operating dist. (Sr)

Adjustable by potentiometer 11 turns

16 turns

2 to 10 mm 3 to 15 mm

 $0.9 \ x \ S_n \le S_r \le 1.1 \ x \ S_n$

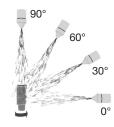


Specifications (cont.) EN 60947-5-2

-	•			
Usable operating dist. (S _u)*	$0.85 \; x \; S_r \leq S_u \leq 1.15 \; x \; S_r$	Temperature alarm output	60°C ± 5°C	
Repeat accuracy (R)	≤ 5%	Response time examples	14 @ T 00000	
Hysteresis (H)	3 - 20%	$T_A = 25$ °C	14 sec @ T _{EXC} = 800°C 315 sec @ T _{EXC} = 80°C	
Rated operational volt. (U _B)	10 to 40 VDC (ripple incl.)	TRIPLESHIELDTM		
Ripple	≤ 10%	Exceeding the norms for		
Output function	NPN or PNP	capacitive sensors		
Output switching function	N.O. and N.C.	Electrostatic discharge		
Rated operational current (l _e)	≤ 200 mA (continuous)	(EN61000-4-2) Contact discharge	> 40 kV	
Capacitive load	100 nF	Air discharge	> 40 kV	
No-load supply current (I _o)	≤ 12 mA	Electrical fast transients/burst		
Voltage drop (U _d)	≤ 2.0 VDC @ 200 mA DC	(EN 61000-4-4)	±4kV	
Minimum operational		Surge		
current (I _m)	≥ 0.5 mA	(EN 61000-4-5) Power-supply	> 2kV (with 500 Ω)	
OFF state current (I _r)	≤ 100 µA	Sensor output	$> 2kV \text{ (with 500 }\Omega)$	
Protection	Short-circuit, reverse polarity, transients	Wire conducted disturbances (EN 61000-4-6)	> 20 Vrms	
Frequency of operating cycles (f)	50 Hz	Power-frequency magnetic	7 20 11110	
Response time OFF-ON (ton)	≤ 10 ms	fields (EN 61000-4-8)		
	≤ 10 ms ≤ 10 ms	Continous Short-time	> 60 A/m, 75.9 µ tesla > 600 A/m, 759 µ tesla	
Response time ON-OFF (t _{off})		Radiated RF electromagnetic	> 000 A/III, 739 μ tesia	
Power ON delay (t _v) Indication	≤ 200 ms	fields (EN 61000-4-3)	> 20 V/m	
Target detected	LED, yellow	Shock (IEC 60068-2-27)	30 G / 11ms, 3 pos, 3 neg	
Power and detection stability			per axis	
Environment		Rough handling shocks		
Installation category	III (IEC 60664, 60664A;	(IEC 60068-2-31)	2 times from 1m	
Degree of pollution	60947-1) 3 (IEC 60664, 60664A;	Vibration (IEC 00000 0.0)	100 times from 0,5m	
Degree or pollution	60947-1)	Vibration (IEC 60068-2-6)	10 to 150 Hz, 1 mm / 15 G	
Degree of protection	IP 67, IP 68/60 min., IP69K** (IEC 60529; 60943-1)	Housing material Body	PBT, grey,	
NEMA type	1, 2, 4, 4X, 5, 6, 6P, 12	Cable gland	30% glass reinforced PA12, black	
Operating temperature	-30 to +85°C (-22 to +185°F)	Fingernuts	PA12, black	
Max. temperature on sensing face		Trimmershaft	Nylon	
Storage temperature	-40 to +85°C (-40 to +185°F)	Weight	<u> </u>	
Rated insulation voltage	1 kVAC (rms) IEC protection class III	Cable version	150 g	
Tightoning towns		Plug version	75 g	
Tightening torque	≤ 2.6 Nm	Approvals	cULus (UL508), ECOLAB	
Connection Cable	PVC.	CE-marking	Yes	
Jabie	Ø5.2 x 2 m, 4 x 0.34 mm ²	MTTF _d	825 years @ 40°C (+104°F)	
	Oil proof, grey			
Plug (M1)	M12 x 1 - 4 pin			

^{*} For Flush type sensor flush mounted in conductive material, the usable operating distance (Su) is $0.80 \times S_r \le S_u \le 1.2 \times S_r$ for temperatures exceeding 0 - 60 °C (32 - 140°F).

^{**} The IP69K test according to DIN 40050-9 for high-pressure, high-temperature wash-down applications. The sensor must not only be dust tight (IP6X), but also able to withstand high-pressure and steam cleaning. The sensor is exposed to high pressure water from a spray nozzle that is fed with 80° C water at 8'000-10'000 KPa (80-100bar) and a flow rate of 14-6L/min. The nozzle is held 100-150 mm from the sensor at angles of 0° , 30° , 60° and 90° for 30s each. The test device sits on a turntable that rotates with a speed of 5 times per minute. The sensor must not suffer any damaging effects from the high pressure water in appearance and function.





Adjustment Guide

The environments in which capacitive sensors are installed can often be unstable as regards temperature, humidity, object distance and industrial (noise) interference. That is why Carlo Gavazzi offers as standard features in

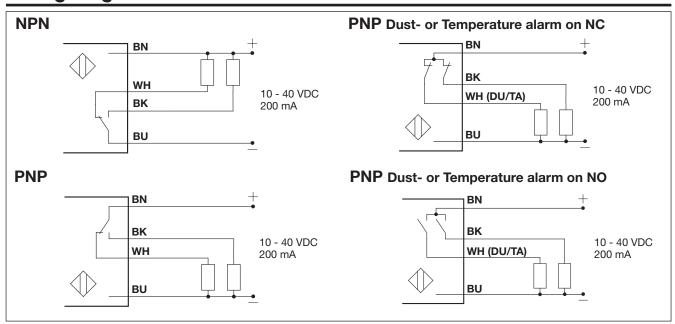
all TRIPLESHIELDTM capacitive sensors a user-friendly sensitivity adjustment instead of a fixed sensing range. Likewise, these sensors provide an extended sensing range to accommodate mechanically demanding areas and tem-

perature stability to ensure high immunity to electromagnetic interference (EMI) and a minimum need for adjusting sensitivity, if the temperature varies.

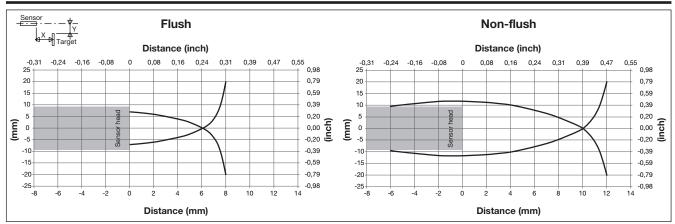
Note:

The sensors are factory set (default) to nominal sensing range Sn.S_n.

Wiring Diagram

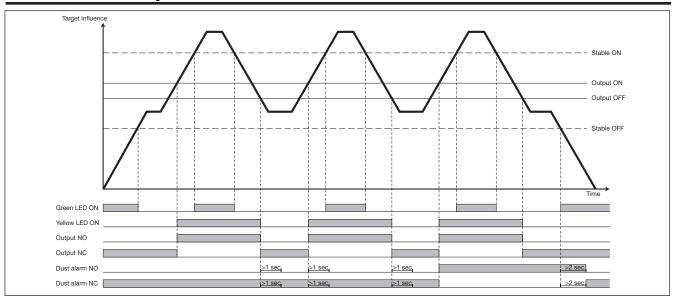


Detection Diagram

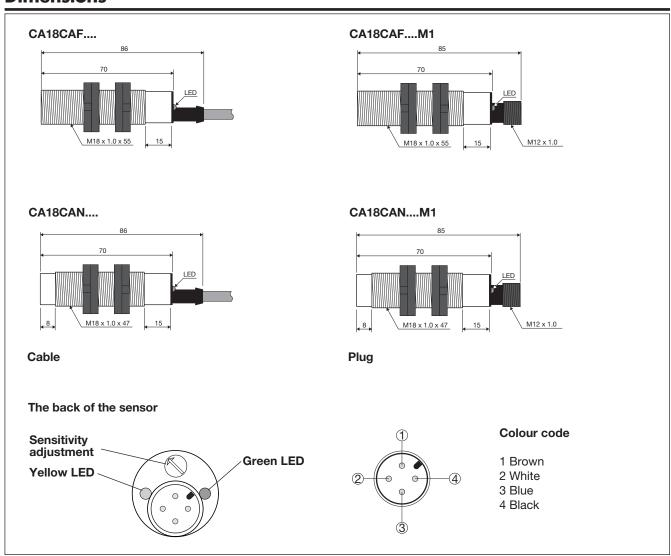




Detection Stability Indication



Dimensions





Installation Hints

Capacitive sensors have a unique ability to detect almost any material in liquid or solid form. Capacitive sensors are able to detect metallic as well as non-metallic objects. However, their traditional use is for non-metallic materials such as:

 Plastics Industry
 Resins, regrinds or moulded products.
 Chemical Industry
 Cleansers, fertilizers, liquid soaps, corrosives and petrochemicals.

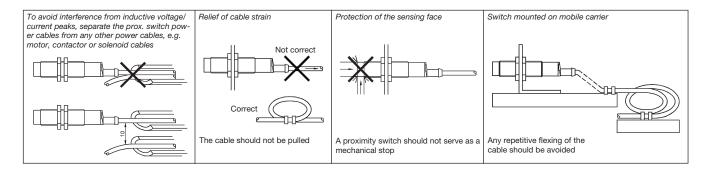
 Wood Industry
 Saw dust, paper products, door and window frames.

 Ceramics & Glass Industry
 Raw materials, clay or

Raw materials, clay or finished products, bottles.

Packaging Industry
 Package inspection for level or contents, dry goods, fruits and vegetables, dairy products.

Materials are detected due to their dielectric constant. The bigger the size of an object, the higher the density of material, the better or easier it is to detect the object. The nominal sensing distance for a capacitive sensor is referred to a grounded metal plate (ST37). For additional information regarding dielectric ratings of materials please refer to Technical Information.



Delivery Contents

- Capacitive switch: CA18CAN/CAF......
- User manual
- 2 x M18 fingernuts
- Screwdriver
- Packaging: Cardboard box

Accessories

- Connector type CONM14NF.. and CONB14NF-...W
- Mounting Brackets AMB18-S.. (straight), AMB18-A.. (angled)