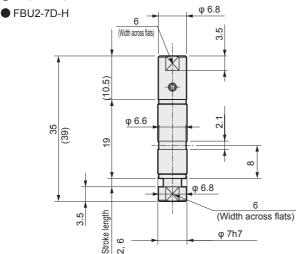


## **Dimensions**

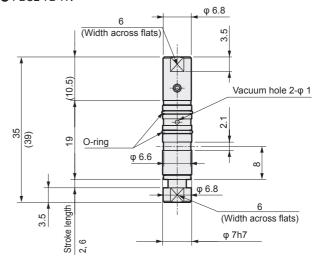
## Dimensions (FBU2-7D, FBU2-8M)



● FBU2-7D-S



● FBU2-7D-HV



Note: Values in ( ) are dimensions for the 6 strokes.

Note: Values in ( ) are dimensions for the 6 strokes.

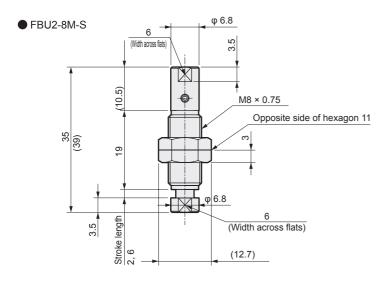
Note: The O-ring is shipped installed.

Apply a light coat of lubricant, such as grease, to

the O-ring to maintain sealing.

Note: Drawing dimensions are the same regardless of

head and tail shape.



Note: Values in ( ) are dimensions for the 6 strokes.

Glass float module

Ending

F.R.L.

Pneumatic auxiliary components

Air unit components

Precision component

Pressure

Sensor/ controller

Total

air system Main line unit

Precise suction plate

Magnetic spring buffer

## FBU2 Series

F.R.L. unit

Air unit components

Precision components

Pressure sensor

Sensor/ controller Total

air system Main line

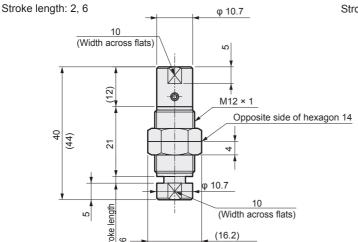
Ending

Glass float module Precise suction plate Magnetic spring buffer

## Dimensions (FBU2-12M, FBU2-12D)

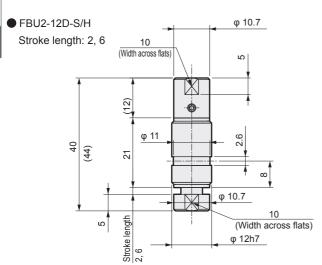


● FBU2-12M-S



φ 10.7 Stroke length: 16 (Width across flats) 2 12) M12 × 1 14 3 64 Stroke length (16.2)16 φ 10.7 10 2 (Width across flats)

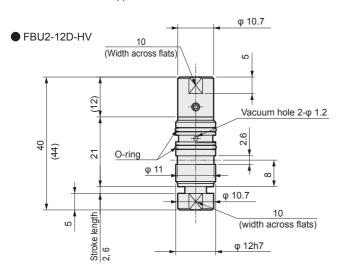
Note: Values in ( ) are dimensions for the 6 strokes.



Stroke length: 16

(Width across flats)

Note: Values in ( ) are dimensions for the 6 strokes.



Note: Values in ( ) are dimensions for the 6 strokes.

Note: The O-ring is shipped installed. Apply a light coat of lubricant, such as grease, to the O-ring to maintain sealing.

Note: Drawing dimensions are the same regardless of head and tail shape.