Cashew Gate

Inserts

Ø 10mm For shot weights up to 40g

S1 Series

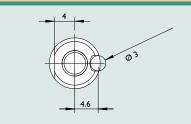


• Manufactured with a flat gate point allowing minor contour machining at the gate point.

S2 Series

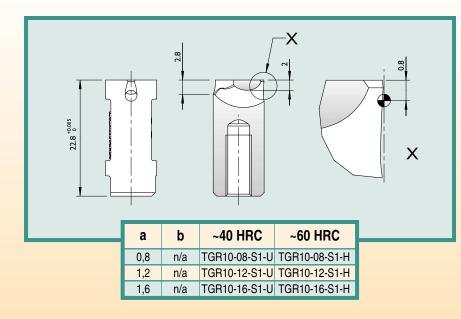


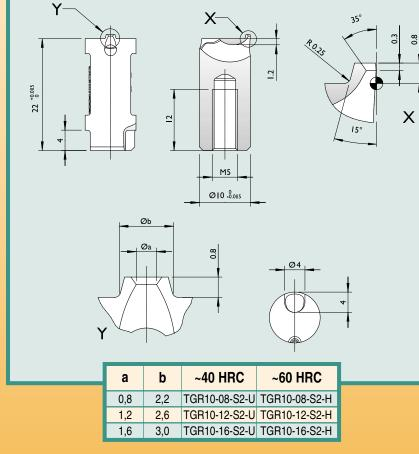
 Manufactured with a raised lip 'X&Y' at the gate point creating a tear mark below the surface of the part.



• All round inserts have molded into them an anti-rotation locking slot and a flat surface, giving you two options to avoid rotation.







CAD files available at:

