



Ex eb IIC Gb; Ex tb IIIC Db; IP 66 | TYPE 4, 4X, 12



The stainless steel single-door wall mounted enclosure, range EXE, with ATEX and IECEx certifications, is available off the shelf in 16 different sizes that accommodate the majority of common applications. ZONEX enclosures deliver a robust solution for termination and junction enclosure applications in potentially hazardous locations, including petroleum and chemical processing, water treatment processing, pharmaceutical processing, and grain processing. ZONEX enclosures are designed and certified to meet ATEX Directive 94/9/EC, as well as IECEx standards for increased safety in housing electrical components in Zone 1 and Zone 2 applications.

**Material:** Fabricated from Type 316L stainless steel. Body: 1.5 mm / 2.0 mm for enclosures with a height of 600 mm or above. Door: 1.5 mm / 2.0 mm for enclosures with a height of 600 mm or above. Gland plate: 2.5 mm. Mounting plate: 2.0 mm galvanized steel.

**Body:** M10 brass internal/external bonding provision. 2.5 mm thick wall-mounting brackets welded on the rear. M5 threads for gland plate screws provide quick and easy installation.

**Door:** Continuous seal polyurethane gasket, operating range -40 to +70 °C. Door opening 210°. Door is easily removed by pulling clip-style hinge pins. M6 inner grounding stud. Optional silicone gasket with operating range -55 to +180 °C.

**Lock:** Type 316L stainless steel quarter-turn latch with double bit 3 mm insert.

**Mounting plate:** Fixed onto M8 welded studs to the rear of the enclosure. Holes to facilitate cable fixing are on the top and bottom.

**Cable access:** Fabricated and formed M5 threads for gland plate screws provide quick and easy installation. Flat gasketed.

Protection: IP 66 | TYPE 4, 4X, 12.

Finish: 320 grain brushed finish.

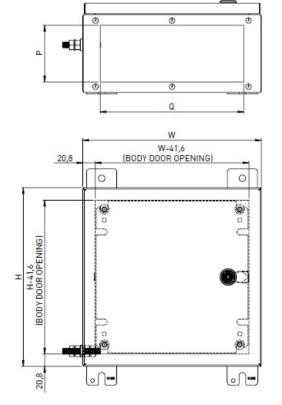
**Approvals:** ATEX Directive 2014/34/EU. ATEX: Sira 09ATEX3224U; 2813 Ex II 2 G D; Ex e IIC Gb; Ex tb IIIC Db IP 66; EN 60079-0; EN 60079-7; EN 60079-31. IECEx: IECEx SIR 09.0099U; Ex eb IIC Gb; Ex tb IIIC Db IP 66; IEC 60079-0; IEC 60079-7; IEC 60079-31.

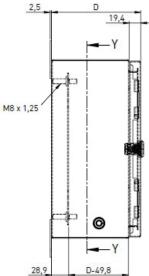
**Delivery:** Enclosure with door, mounting plate, gland plate and mounting accessories.

**Note:** nVent HOFFMAN ATEX Ex e enclosures are not intended for use in explosion-proof or flame-proof applications.

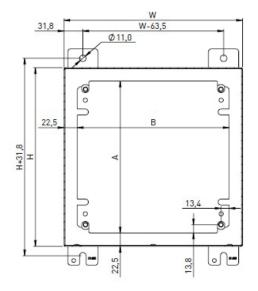
**Description:** Heating element:Leak compensation:Continuous flow:Switch capacity:Gasket:Operating temperature:Connection:Type of connection:Flammability:Cover:Scope of delive ry:Requirements:Mounting:Pack quantity:













| н   | w   | D   | Mounting<br>Plate<br>Height | Mounting<br>Plate Width | Max.<br>enclosure<br>useful<br>depth | Gland plate<br>opening<br>width | Gland plate<br>opening<br>depth | N° of<br>locks | Item no.       |
|-----|-----|-----|-----------------------------|-------------------------|--------------------------------------|---------------------------------|---------------------------------|----------------|----------------|
| 300 | 300 | 150 | 255                         | 255                     | 100                                  | 237                             | 74                              | 1              | EXE303015SS61E |
| 300 | 300 | 210 | 255                         | 255                     | 160                                  | 237                             | 134                             | 1              | EXE303021SS61E |
| 400 | 300 | 150 | 355                         | 255                     | 100                                  | 237                             | 74                              | 1              | EXE403015SS61E |
| 400 | 300 | 210 | 355                         | 255                     | 160                                  | 237                             | 134                             | 1              | EXE403021SS61E |
| 400 | 400 | 150 | 355                         | 355                     | 100                                  | 337                             | 74                              | 1              | EXE404015SS61E |
| 400 | 400 | 210 | 355                         | 355                     | 160                                  | 337                             | 134                             | 1              | EXE404021SS61E |
| 500 | 400 | 150 | 455                         | 355                     | 100                                  | 337                             | 74                              | 1              | EXE504015SS61E |
| 500 | 400 | 210 | 455                         | 355                     | 160                                  | 337                             | 134                             | 1              | EXE504021SS61E |
| 500 | 500 | 210 | 455                         | 455                     | 160                                  | 437                             | 134                             | 1              | EXE505021SS61E |
| 600 | 500 | 210 | 555                         | 455                     | 160                                  | 437                             | 134                             | 2              | EXE605021SS61E |
| 600 | 600 | 210 | 555                         | 555                     | 160                                  | 537                             | 134                             | 2              | EXE606021SS61E |
| 600 | 600 | 300 | 555                         | 555                     | 250                                  | 537                             | 224                             | 2              | EXE606030SS61E |
| 750 | 500 | 210 | 705                         | 455                     | 160                                  | 437                             | 134                             | 2              | EXE755021SS61E |
| 750 | 600 | 210 | 705                         | 555                     | 160                                  | 537                             | 134                             | 2              | EXE756021SS61E |
| 750 | 750 | 300 | 705                         | 705                     | 250                                  | 687                             | 224                             | 2              | EXE757530SS61E |
| 900 | 600 | 210 | 855                         | 555                     | 160                                  | 537                             | 134                             | 2              | EXE906021SS61E |

Note: enclosure with horizontal mounting brackets can be ordered by replacing SS61E with SS61HE in the item number.

