



Price index

IPA Qualification Certificate:

(at v = 1 m/s) upon request

UL94-V2 classifications

Air Cleanless Class ISO Class 2

Easy Chain[®] | Series E03

- igus[®] smallest E-Chain[®] interior dimensions 5 x 5 mm
- Very easy to fill ideal for harnessed cable assemblies, without opening and closing lids
- 3 Mounting bracket with integrated strain relief
- 4 Small pitch for low-noise, smooth operation
- **6** Very light weight ideal for low fill weight
- 6 For smallest bending radii
- Chainflex® CF98/CF99 4 x d!
- Low price
- 3 The patented push-button principle holds the links together



IPA

Torsional motion possible



Smallest inner heights 5 mm: Series E03 Easy Chain®



Adapter plate for rapid installation

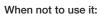


Just push the cables with your thumb into the E-Chain® - and it's ready




When to use the Series E03:

- If filling is required without opening and closing lids
- If price is an issue
- If quiet operation is required



- Applications with very high loads and long unsupported lenghts
- Series 04 E2 micro, page 5.14 If a E-Chain[®] is needed, wich is not to open

Series 03 E2 micro, page 5.10





E-Chain®

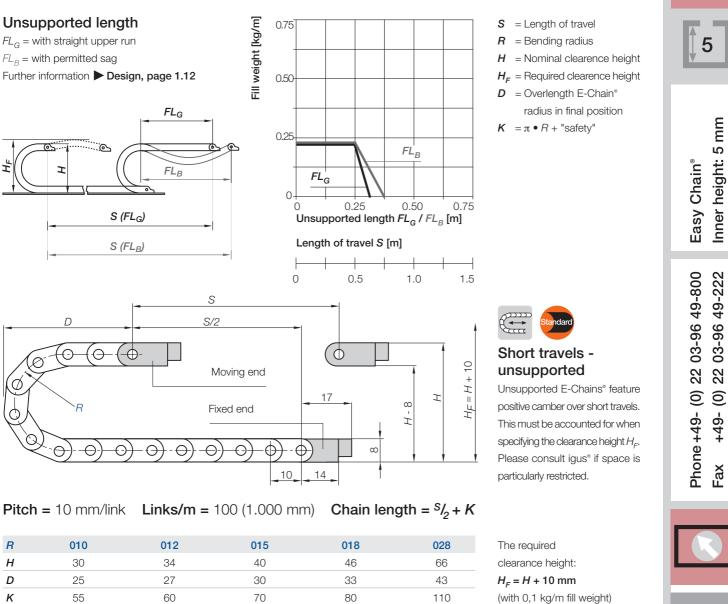
1 set E03.05.12Z

1 m E03.05.010.0

Mounting bracket

Available from stock. Delivery in 24h or today! (Delivery time means time until shipping of goods)

Easy Chain[®] | Series E03 | Dimensions and Technical Data



Speed / acceleration FL _G	max. 20 [m/s] / max. 200 [m/s²]
Speed / acceleration FL_B	max. 3 [m/s] / max. 6 [m/s²]
Gliding speed / acceleration (maximum)	max. 3 [m/s] / max. 10 [m/s²]
Material (E-Chain®)- permitted temperature °C	igumid NB / -40° up to +80° C
Material (mounting brackets)* - permitted temperature °C	igumid G / -40° up to +120° C
Flammability class (E-Chain®), igumid NB	VDE 0304 IIC UL94 V2
Flammability class (mounting brackets), igumid G*	VDE 0304 IIC UL94 HB

*Available in igumid NB upon request, please consult igus® for delivery time

3D-CAD files, pdf-downloads and many online features ► www.igus.de/en/e03

Technical Data



▶ page 1.38

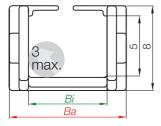
1

E03

page 3.5



igus[®] E-ChainSystems[®]





Part No. structure						
E03.	05.	010.	0			
				Color black Bending radius		
				Width		
				Series		

Easy Chain[®] | Series E03 | Product Range

Series E03 - split crossbar along the outer radius

Part No.	Bi [mm]	Ba [mm]	R [mm] Bending radii	Weight [kg/m]
E03.050	5	8,7	010 012 015 018 028	≈ 0,03
E03.070	7	10,7	010 012 015 018 028	≈ 0,04
E03.100	10	13,7	010 012 015 018 028	≈ 0,05

Ba: pin dimension approx. 0,1 - 0,3 mm wider!

Supplement Part No. with required radius. Example: E03.05.010.0

0 = standard color, other colors > page 1.39 · Pitch = 10 mm/link - Links/m = 100



Phone+49- (0) 22 03-96 49-800 Fax +49- (0) 22 03-96 49-222

igus[®] GmbH 51147 Cologne

Easy Chain® | Series E03 | Accessories | Mounting Brackets



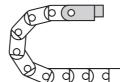
E03



Polymer, one-piece

- One-piece mounting bracket
- Corrosion-resistant
- Available preassembled
- Inner and outer attachment possible
- Adapter plate for rapid installation

Moving end with bore (outer link) 03...1Z



d)

03...2Z Fixed end

with pin (inner link)



Possible installation conditions for assembled mounting brackets ► Order example "preassembled" below

Dimensions and 03...1Z 03...2Z order configurations Moving end Fixed end 14 14 22 03-96 49-800 22 03-96 49-222 4 4 3 ת 0 0 Phone+49-+49-Adapter plate Mounting bracket Part No. 03.10.QF Fax Part No. For Dim. A Part No. structure E-Chain® full set [mm] 03. 05. 12Z A1 03.05. 12Z E03.05. 8,7 A...must be indicated on preassembled configurations E03.07. 03.07. 12Z 10.7 03.10. 12Z 13,7 E03.10. Full set = 12Z For the preassembled mode please add the index A1 or A3 e.g. 03.05. 122 A1 Width Mounting brackets for selected chain type Full set, for both ends: 03. 05. 12Z 03.10.QF = Adapter plate for all sizes The adapter has broken edges, so that it can be Single-part order: ø 3 mm 03. 05. 1Z adapted to the respective chain width. It is not absolutely necessary for attaching the mounting Mounting bracket with bore brackets. The mounting brackets can also be 03. 05. 2Z screwed on without the adapter plate. Mounting bracket with pin **Additional Features** Adapter plate for rapid installation upon request Part No. 03.10.QF page 3.5 3.9 3D-CAD files, pdf-downloads and many online features ▶ www.igus.de/en/e03