RX e-tubes | Series RX40 | Product range

Extremely chip repellent, medium size



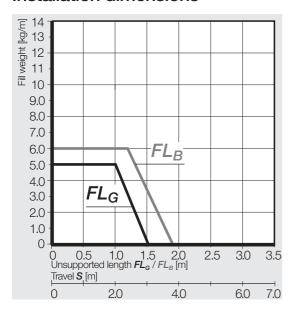


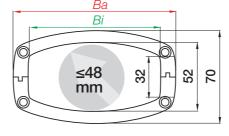
e-tubes | Series RX40 | Lids removable along the outer radius

Part No.	Bi	Ba	R Available bend radii	RX40
e-tubes	[mm]	[mm]	[mm]	[kg/m]
RX40. 100 .R.0	100	123	100 125 150 175 200 225 250 275 300	≈ 1.89

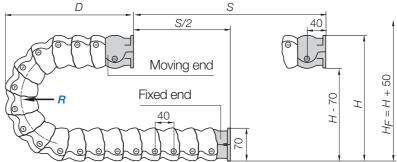
Complete Part No. with required radius (R). Example: RX40.080.080.0

Installation dimensions





Inner height [mm]	52
Pitch [mm/link]	40
Links/m	25
corresponds to [mm]	1,000
Chain length	$L_{\kappa} = S/_2 + K$



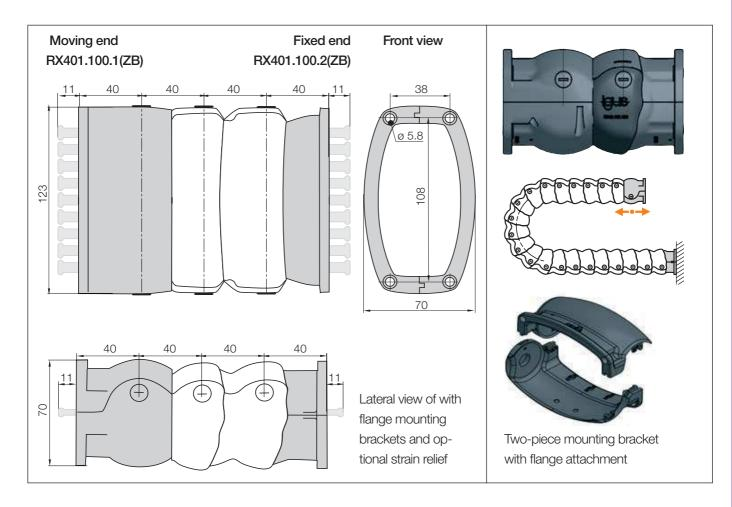
R	100	125	150	175	200	225	250	275	300	
Н	270	320	370	420	470	520	570	620	670	
D	195	220	245	270	295	320	345	370	395	
K	395	475	555	630	710	790	870	945	1,025	

The required clearance height: $H_F = H + 50 \text{ mm}$ (with 0.5 kg/m fill weight)



RX e-tubes | Series RX40 | Accessories

Mounting brackets, flange | Polymer, two-piece | Locking

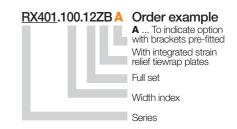


Mounting brackets, flange | Locking

Width		Part No. full set	Part No. full set	Number
index	Standard	with tiewrap plates	without tiewrap plates	of teeth
100. ▶		RX401.100.12ZB	RX401.100.12	10



Flange mounting brackets for flush attachment. Option: with M6 insert nuts. To receive brackets pre-fitted please add index A.

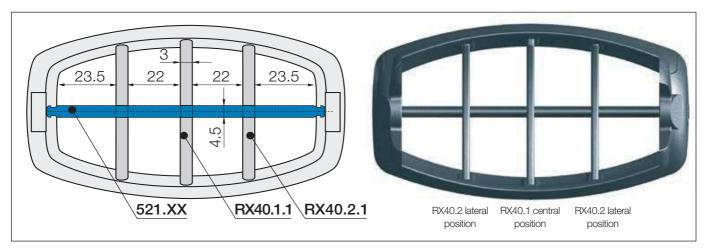


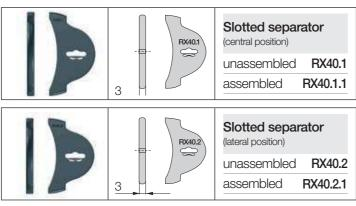


Strain relief e.g. clamps, tiewrap plates, nuggets and plug-in clips are available from stock. The complete chainfix range with ordering options ► From page 1098

RX e-tubes | Series RX40 | Accessories

Interior separation





Vertical separation - slotted separators:

RX40.1 (central position)

RX40.2 (lateral position)

Vertical separation of the large interior space using cable-friendly, polymer separators. Due to their slots, basic vertical and horizontal shelving arrangements are possible. As standard igus® separators should be fitted every 2nd e-chain® link.

5.45 Shelf, X -1 lockable unassembled 520.X assembled 521.X

Horizontal separation

Full-width shelf locks securely into separators at both ends, giving a fixed width. Can be used as full-width or partial shelf.



Shelves Width = X [mm]

X [mm]	unassembled	assembled	Х
029	520.29	521.29	07
054	520.54	521.54	10

X [mm]	unassembled	assembled
079	520.79	521.79
104	520.104	521.104



Hot chips up to +850°C

- e-tubes to withstand +850°C hot chips, as a special option
- No hot chips melting or embedding into the chain
- Option possible in igus® igumid HT material

More information ▶www.igus.eu/HT



Steel support tray for support of the lower run

- Simple one-piece support trays for the lower run
- To meet your requirements and specification
- Guides the RX e-tube safely and lets the chips pass through easily
- Available in different lengths

More information ▶www.igus.eu/RX



Strain relief block for flange mounting brackets

- Strain relief block to your specifications
- Fast assembly
- Can be integrated in the RX e-tube flange mounting bracket

More information ▶www.igus.eu/RX40





Chip tests at the igus® test-lab prove the excellent sealing of igus® RX e-tube. Video online ▶www.igus.eu/RX_tested

